Using Sight Words

Write four sentences using one of the words from the box in each sentence



 	·	
 	·	
 	·	
		N 1

T	Faster Sight Words race the sight word, then write it again below.
-	
	Let's make a sentence.
This _ Now	is colorful make a sentence on your own using the sight word.




Suffix -ed

5 409 oOb 909 909 xUb

Name:

Date:

Sometimes a verb's tense can be changed from present to past by adding the suffix -ed.




Change the tense of the following verbs by adding the suffix -ed, then write a sentence using the past tense verb.

1	jump →	
2	climb →	
3	dance →	
	clean →	
4		Copyright © 2014 Education.com LLC All Rights Reserved

More worksheets at www.education.com/worksheets

Write and Draw Sight Words

Look at the sight word, trace the dotted lines, then write it yourself!




The mouse is

Draw other animals that are small.



Phonics: "OG" Words

Trace the letters to spell the words. Then, read the words aloud!






Write and Draw Sight Words

Look at the sight word, trace the dotted lines, then write it yourself!








Name:

Date:

Phonics: "IG" Words

Trace the letter. Then, draw a line to the matching picture.

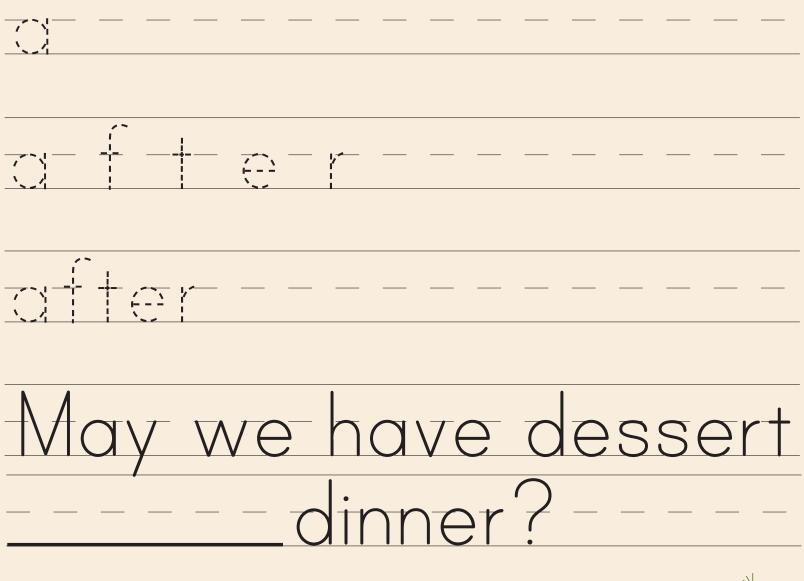




Write the Sight Words

Look at the sight word, trace the dotted lines, then write it yourself!



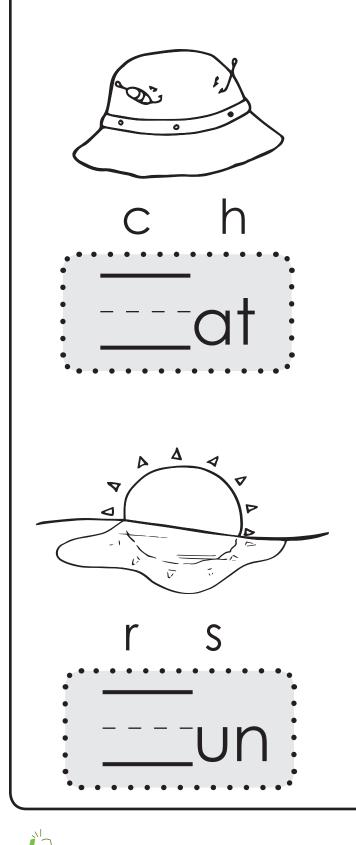


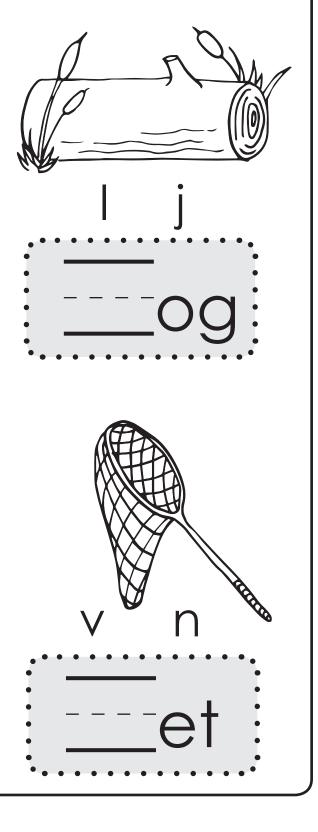
Created by: education.com

www.education.com/worksheets

-Gone Fishing

Say the name of each picture to find out the beginning sound. Then choose from one of the two missing letters, and write the missing letter to complete the word.





education.com Copyright © 2012-2013 by Education.com

Easter Sight Words

Trace the sight word, then write it again next to it.





Let's make a sentence.

The _____ gives us light.

Now make a sentence on your own using the sight word.



